mo Internazionale del

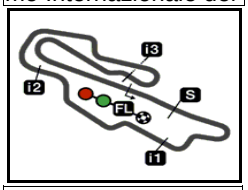

5245 m.

Results and timing service provided by TISSOT

RookiesCup

GRAN PREMIO D'ITALIA OAKLEY
Free Practice Nr. 2
Classification

		Rider	Nation	Team	Motorcycle	Time	Lap	Total	Gap		Top Speed
1	77	**Filippo FARIOLI**	ITA	Red Bull MotoGP Rookies Cup	KTM	**2'02.743**	12	14			**223.1**
2	99	**José RUEDA**	SPA	Red Bull MotoGP Rookies Cup	KTM	**2'03.428**	10	14	0.685	0.685	**223.6**
3	5	**Tatchakorn BUASRI**	THA	Red Bull MotoGP Rookies Cup	KTM	**2'03.536**	5	12	0.793	0.108	**220.8**
4	18	**Angel PIQUERAS**	SPA	Red Bull MotoGP Rookies Cup	KTM	**2'03.585**	8	14	0.842	0.049	**222.2**
5	48	**Gabin PLANQUES**	FRA	Red Bull MotoGP Rookies Cup	KTM	**2'03.843**	10	14	1.100	0.258	**221.7**
6	67	**Casey O'GORMAN**	IRL	Red Bull MotoGP Rookies Cup	KTM	**2'03.951**	15	15	1.208	0.108	**214.7**
7	58	**Luca LUNETTA**	ITA	Red Bull MotoGP Rookies Cup	KTM	**2'04.251**	4	14	1.508	0.300	**223.1**
8	21	**Demis MIHAILA**	ITA	Red Bull MotoGP Rookies Cup	KTM	**2'04.258**	14	14	1.515	0.007	**226.4**
9	95	**Collin VEIJER**	NED	Red Bull MotoGP Rookies Cup	KTM	**2'04.399**	14	14	1.656	0.141	**226.4**
10	28	**Máximo QUILES**	SPA	Red Bull MotoGP Rookies Cup	KTM	**2'04.439**	5	13	1.696	0.040	**221.3**
11	69	**Marcos RUDA**	SPA	Red Bull MotoGP Rookies Cup	KTM	**2'04.496**	10	14	1.753	0.057	**221.3**
12	8	**Eddie O'SHEA**	GBR	Red Bull MotoGP Rookies Cup	KTM	**2'04.508**	14	14	1.765	0.012	**229.2**
13	42	**Soma GÖRBE**	HUN	Red Bull MotoGP Rookies Cup	KTM	**2'04.548**	14	14	1.805	0.040	**220.8**
14	57	**Danial SHAHRIL**	MAL	Red Bull MotoGP Rookies Cup	KTM	**2'04.557**	8	14	1.814	0.009	**224.5**
15	78	**Jakob ROSENTHALER**	AUT	Red Bull MotoGP Rookies Cup	KTM	**2'04.657**	7	14	1.914	0.100	**220.8**
16	93	**Fadillah ADITAMA**	INA	Red Bull MotoGP Rookies Cup	KTM	**2'04.736**	13	13	1.993	0.079	**223.6**
17	81	**Lorenz LUCIANO**	BEL	Red Bull MotoGP Rookies Cup	KTM	**2'04.872**	13	14	2.129	0.136	**220.4**
18	27	**Rico SALMELA**	FIN	Red Bull MotoGP Rookies Cup	KTM	**2'05.096**	5	13	2.353	0.224	**225.0**
19	14	**Cormac BUCHANAN**	NZE	Red Bull MotoGP Rookies Cup	KTM	**2'05.177**	11	14	2.434	0.081	**216.0**
20	11	**Ruché MOODLEY**	RSA	Red Bull MotoGP Rookies Cup	KTM	**2'05.310**	6	14	2.567	0.133	**224.0**
21	2	**Amaury MIZERA**	FRA	Red Bull MotoGP Rookies Cup	KTM	**2'05.865**	10	14	3.122	0.555	**216.4**
22	55	**Alex VENTURINI**	ITA	Red Bull MotoGP Rookies Cup	KTM	**2'05.905**	14	14	3.162	0.040	**219.5**
23	10	**Guillermo MORENO**	MEX	Red Bull MotoGP Rookies Cup	KTM	**2'05.962**	11	14	3.219	0.057	**221.3**
24	12	**Jacob ROULSTONE**	AUS	Red Bull MotoGP Rookies Cup	KTM	**2'06.198**	9	13	3.455	0.236	**223.6**

Practice condition: **Dry**
Air: 35°
Humidity: 24%
Ground: 52°

Fastest Lap:	Lap: 12	**Filippo FARIOLI**	**2'02.743**	153.8 Km/h
Best Race Lap:	2018	**Adrian HUERTAS**	**2'00.957**	156.1 Km/h
All Time Lap Record:	2021	**Marcos URIARTE**	**2'00.858**	156.2 Km/h

The results are provisional until the end of the limit for protest and appeals.

Time limit for protest expires 30' after publication of the results - ..... Time: .....

DORNA DATA PROCESSING .TIMING SERVICE DORNA DATA PROCESSING TIMING SERVICE DORNA DATA PROCESSING TIMING SERVICE DORNA DATA PROCESSING TIMING SERVICE DORNA DATA PROCESSING TIMING SERVICE DORNA DATA PROCESSING TIMING SERVICE DORNA DATA PROCESSING TIMING SERVICE DORNA DATA PROCCEESSS

Mugello, Friday, May 27, 2022

mo Internazionale del

Results and timing service provided by TISSOT

RookiesCup

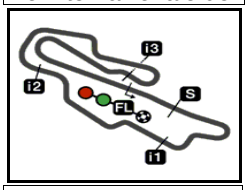

5245 m.

GRAN PREMIO D'ITALIA OAKLEY

Free Practice Nr. 2

Top Speed & Average

	Rider	Nation	Motorcycle	Top 5 speeds					Average	Top
8	**Eddie O'SHEA**	GBR	KTM	229.2	223.1	223.1	221.7	220.8	223.6	**229.2**
21	**Demis MIHAILA**	ITA	KTM	226.4	223.1	221.3	221.3	220.4	222.5	**226.4**
95	**Collin VEIJER**	NED	KTM	226.4	221.3	219.9	219.0	215.1	220.3	**226.4**
27	**Rico SALMELA**	FIN	KTM	225.0	216.4	215.5	215.5	214.2	217.3	**225.0**
57	**Danial SHAHRIL**	MAL	KTM	224.5	219.5	217.3	216.4	215.1	218.0	**224.5**
11	**Ruché MOODLEY**	RSA	KTM	224.0	222.2	220.8	219.9	216.8	220.7	**224.0**
12	**Jacob ROULSTONE**	AUS	KTM	223.6	222.2	221.7	217.7	216.8	220.4	**223.6**
93	**Fadillah ADITAMA**	INA	KTM	223.6	220.8	220.8	219.5	219.0	220.7	**223.6**
99	**José RUEDA**	SPA	KTM	223.6	223.1	222.6	220.4	219.9	221.9	**223.6**
58	**Luca LUNETTA**	ITA	KTM	223.1	222.2	220.4	219.9	219.5	221.0	**223.1**
77	**Filippo FARIOLI**	ITA	KTM	223.1	221.7	219.9	219.5	216.8	220.2	**223.1**
18	**Angel PIQUERAS**	SPA	KTM	222.2	220.8	219.9	219.5	218.6	220.2	**222.2**
48	**Gabin PLANQUES**	FRA	KTM	221.7	219.0	219.0	218.1	217.3	219.0	**221.7**
10	**Guillermo MORENO**	MEX	KTM	221.3	218.1	217.3	216.8	216.4	218.0	**221.3**
28	**Máximo QUILES**	SPA	KTM	221.3	220.4	220.4	219.0	217.7	219.8	**221.3**
69	**Marcos RUDA**	SPA	KTM	221.3	220.8	219.9	219.9	219.0	220.0	**221.3**
5	**Tatchakorn BUASRI**	THA	KTM	220.8	219.5	218.1	217.3	216.4	218.4	**220.8**
42	**Soma GÖRBE**	HUN	KTM	220.8	217.3	216.4	216.0	216.0	217.3	**220.8**
78	**Jakob ROSENTHALER**	AUT	KTM	220.8	220.4	219.9	219.9	219.9	220.2	**220.8**
81	**Lorenz LUCIANO**	BEL	KTM	220.4	217.3	217.3	216.8	216.4	217.6	**220.4**
55	**Alex VENTURINI**	ITA	KTM	219.5	219.0	217.7	217.3	216.8	218.1	**219.5**
2	**Amaury MIZERA**	FRA	KTM	216.4	216.4	213.4	212.1	211.7	214.0	**216.4**
14	**Cormac BUCHANAN**	NZE	KTM	216.0	211.3	211.3	210.9	210.5	212.0	**216.0**
67	**Casey O'GORMAN**	IRL	KTM	214.7	211.3	210.5	210.5	210.1	211.4	**214.7**

DORNA DATA PROCESSING ,TIMING SERVICE DORNA DATA PROCESSING TIMING SERVICE DORNA DATA PROCESSING TIMING SERVICE DORNA DATA PROCESSING TIMING SERVICE DORNA DATA PROCESSING TIMING SERVICE DORNA DATA PROCESSING TIMING SERVICE DORNA DATA PROCESSING TIMING SERVICE DORNA DATA PROCCEESSS

Mugello, Friday, May 27, 2022

mo Internazionale del

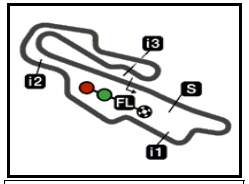

5245 m.

Results and timing service provided by TISSOT

RookiesCup

GRAN PREMIO D'ITALIA OAKLEY

Free Practice Nr. 2

Best Partial Times

IT *Ideal Lap Time, sum of the best partial times* ***BT*** *Best Lap Time*

T1			T2		T3		T4	
Pos	Rider	Time	Rider	Time	Rider	Time	Rider	Time
1	F.FARIOLI	29.485	F.FARIOLI	24.933	F.FARIOLI	38.466	F.FARIOLI	29.289
2	T.BUASRI	29.682	C.O'GORMAN	25.183	J.RUEDA	38.623	M.QUILES	29.412
3	A.PIQUERAS	29.726	A.PIQUERAS	25.200	C.O'GORMAN	38.632	A.PIQUERAS	29.428
4	M.RUDA	29.745	J.RUEDA	25.205	C.VEIJER	38.776	T.BUASRI	29.471
5	L.LUNETTA	29.757	T.BUASRI	25.246	G.PLANQUES	38.871	M.RUDA	29.570
6	J.RUEDA	29.767	G.PLANQUES	25.256	S.GÖRBE	38.879	J.ROSENTHALE	29.574
7	M.QUILES	29.901	S.GÖRBE	25.328	A.PIQUERAS	38.903	J.RUEDA	29.589
8	D.MIHAILA	29.913	M.RUDA	25.335	L.LUNETTA	38.944	L.LUNETTA	29.618
9	C.O'GORMAN	29.952	L.LUNETTA	25.340	D.MIHAILA	39.005	E.O'SHEA	29.620
10	G.PLANQUES	29.958	C.VEIJER	25.343	T.BUASRI	39.008	D.SHAHRIL	29.644
11	D.SHAHRIL	29.972	C.BUCHANAN	25.379	M.RUDA	39.076	G.PLANQUES	29.703
12	F.ADITAMA	29.976	J.ROSENTHALE	25.432	L.LUCIANO	39.127	R.SALMELA	29.714
13	S.GÖRBE	29.983	M.QUILES	25.446	C.BUCHANAN	39.168	F.ADITAMA	29.726
14	A.VENTURINI	30.087	D.SHAHRIL	25.458	D.SHAHRIL	39.168	C.VEIJER	29.741
15	E.O'SHEA	30.101	D.MIHAILA	25.505	F.ADITAMA	39.169	L.LUCIANO	29.763
16	J.ROULSTONE	30.111	J.ROULSTONE	25.517	E.O'SHEA	39.190	A.VENTURINI	29.779
17	C.VEIJER	30.112	E.O'SHEA	25.529	R.SALMELA	39.238	R.MOODLEY	29.782
18	R.SALMELA	30.114	R.SALMELA	25.582	J.ROULSTONE	39.418	D.MIHAILA	29.835
19	L.LUCIANO	30.136	A.VENTURINI	25.588	R.MOODLEY	39.445	C.O'GORMAN	29.903
20	C.BUCHANAN	30.155	L.LUCIANO	25.593	G.MORENO	39.466	J.ROULSTONE	29.952
21	J.ROSENTHALE	30.155	F.ADITAMA	25.609	M.QUILES	39.489	S.GÖRBE	29.977
22	G.MORENO	30.187	R.MOODLEY	25.638	J.ROSENTHALE	39.496	G.MORENO	30.080
23	R.MOODLEY	30.240	A.MIZERA	25.678	A.MIZERA	39.554	C.BUCHANAN	30.200
24	A.MIZERA	30.266	G.MORENO	25.709	A.VENTURINI	39.680	A.MIZERA	30.212

Pos	Rider	IT	BT	
1	F.FARIOLI	2'02.173	2'02.743	(1)
2	J.RUEDA	2'03.184	2'03.428	(2)
3	A.PIQUERAS	2'03.257	2'03.585	(4)
4	T.BUASRI	2'03.407	2'03.536	(3)
5	L.LUNETTA	2'03.659	2'04.251	(7)
6	C.O'GORMAN	2'03.670	2'03.951	(6)
7	M.RUDA	2'03.726	2'04.496	(11)
8	G.PLANQUES	2'03.788	2'03.843	(5)
9	C.VEIJER	2'03.972	2'04.399	(9)
10	S.GÖRBE	2'04.167	2'04.548	(13)
11	D.SHAHRIL	2'04.242	2'04.557	(14)
12	M.QUILES	2'04.248	2'04.439	(10)
13	D.MIHAILA	2'04.258	2'04.258	(8)
14	E.O'SHEA	2'04.440	2'04.508	(12)
15	F.ADITAMA	2'04.480	2'04.736	(16)
16	L.LUCIANO	2'04.619	2'04.872	(17)
17	R.SALMELA	2'04.648	2'05.096	(18)
18	J.ROSENTHAL	2'04.657	2'04.657	(15)
19	C.BUCHANAN	2'04.902	2'05.177	(19)
20	J.ROULSTONE	2'04.998	2'06.198	(24)
21	R.MOODLEY	2'05.105	2'05.310	(20)
22	A.VENTURINI	2'05.134	2'05.905	(22)
23	G.MORENO	2'05.442	2'05.962	(23)
24	A.MIZERA	2'05.710	2'05.865	(21)

DORNA DATA PROCESSING .TIMING SERVICE DORNA DATA PROCESSING TIMING SERVICE DORNA DATA PROCESSING TIMING SERVICE DORNA DATA PROCESSING TIMING SERVICE DORNA DATA PROCESSING TIMING SERVICE DORNA DATA PROCESSING TIMING SERVICE DORNA DATA PROCESSING TIMING SERVICE DORNA DATA PROCCESSS

mo Internazionale del

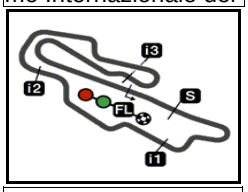

5245 m.

Results and timing service provided by TISSOT

RookiesCup

GRAN PREMIO D'ITALIA OAKLEY

Free Practice Nr. 2

Fastest Laps Sequence

Practice Time		Rider	Nation	Motorcycle	Time	Km/h	Rider's Lap
4'36.145	67	**Casey O'GORMAN**	IRL	KTM	**2'06.187**	149.6	2
4'49.168	99	**José RUEDA**	SPA	KTM	**2'05.417**	150.5	2
4'50.244	95	**Collin VEIJER**	NED	KTM	**2'05.339**	150.6	2
4'52.460	77	**Filippo FARIOLI**	ITA	KTM	**2'04.772**	151.3	2
6'56.214	77	**Filippo FARIOLI**	ITA	KTM	**2'03.754**	152.5	3
11'10.042	5	**Tatchakorn BUASRI**	THA	KTM	**2'03.536**	152.8	5
17'33.872	77	**Filippo FARIOLI**	ITA	KTM	**2'03.239**	153.2	8
21'44.015	77	**Filippo FARIOLI**	ITA	KTM	**2'02.776**	153.7	10
25'56.935	77	**Filippo FARIOLI**	ITA	KTM	**2'02.743**	153.8	12

DORNA DATA PROCESSING _TIMING SERVICE DORNA DATA PROCESSING TIMING SERVICE DORNA DATA PROCESSING TIMING SERVICE DORNA DATA PROCESSING TIMING SERVICE DORNA DATA PROCESSING TIMING SERVICE DORNA DATA PROCESSING TIMING SERVICE DORNA DATA PROCESSING TIMING SERVICE DORNA DATA PROCESSING TIMING SERVICE DORNA DATA PROCCEESSS

Mugello, Friday, May 27, 2022

mo Internazionale del

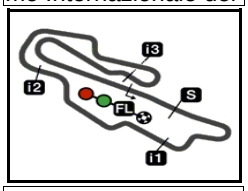

5245 m.

Results and timing service provided by TISSOT

RookiesCup

GRAN PREMIO D'ITALIA OAKLEY
Free Practice Nr. 2
Chronological Analysis of Performances

** Lap / Sector time cancelled*
P Crossing the finish line in pit lane
T1 Time from finish line to 1st intermediate
T2 Time from 1st intermed. to 2nd intermed.
T3 Time from 2nd intermed. to 3rd intermed.
T4 Time from 3rd intermediate to finish line

1st 77 Filippo FARIOLI — Red Bull MotoGP Roo ITA

Lap	Lap Time		T1	T2	T3	T4	Speed
1	2'47.688		34.575	26.151	45.127	30.502	144.7
2	**2'04.772**		30.224	25.412	39.179	29.957	215.5
3	**2'03.754**		30.039	25.276	38.874	29.565	215.5
4	**2'04.079**		29.845	25.500	39.039	29.695	219.9
5	**2'13.805**		30.220	25.639	47.246	30.700	215.5
6	2'03.526	*	30.181	25.258	38.841*	29.246*	214.7
7	**2'13.009**		29.727	25.477	46.638	31.167	219.5
8	**2'03.239**		29.983	25.144	38.599	29.513	211.7
9	**2'07.367**		29.797	25.051	42.729	29.790	215.5
10	**2'02.776**		29.922	24.933	38.632	29.289	213.8
11	**2'10.177**		33.608	26.673	40.332	29.564	221.7
12	**2'02.743**		29.485	24.993	38.466	29.799	223.1
13	**2'14.193**		38.015	26.562	39.831	29.785	216.8
14	**2'04.098**		30.077	25.160	39.248	29.613	216.4

2nd 99 José RUEDA — Red Bull MotoGP Roo SPA

Lap	Lap Time		T1	T2	T3	T4	Speed
1	2'43.751		35.288	26.865	45.976	30.438	144.9
2	**2'05.417**		30.577	25.843	39.109	29.888	216.0
3	**2'08.075**		30.078	25.511	42.267	30.219	218.6
4	2'04.770	*	30.185	25.650	39.087	29.848*	218.1
5	**2'04.322**		29.797	25.521	38.870	30.134	222.6
6	**2'10.382**		30.344	26.114	43.705	30.219	215.1
7	**2'04.787**		30.075	25.720	38.855	30.137	219.0
8	**2'04.300**		29.968	25.268	38.931	30.133	217.3
9	**2'16.120**		36.801	26.048	43.249	30.022	208.0
10	**2'03.428**		30.011	25.205	38.623	29.589	216.0
11	**2'04.710**		29.767	25.679	39.638	29.626	223.6
12	**2'08.210**		30.258	25.931	42.216	29.805	223.1
13	**2'07.978**		29.864	25.436	42.406	30.272	219.9
14	**2'03.681**		29.770	25.314	38.843	29.754	220.4

3rd 5 Tatchakorn BUASRI — Red Bull MotoGP Roo THA

Lap	Lap Time		T1	T2	T3	T4	Speed
1	2'50.710		34.452	26.514	41.035	30.778	152.1
2	**2'06.132**		30.432	25.812	39.808	30.080	213.4
3	**2'05.160**		30.369	25.508	39.370	29.913	213.4
4	**2'04.504**		30.068	25.515	39.083	29.838	215.1
5	**2'03.536**		29.786	25.271	39.008	29.471	219.5
6	2'04.051	P	29.682	25.622*	40.049	28.698	220.8
7	2'18.168		40.373	25.995	41.022	30.778	105.4
8	**2'04.258**		30.010	25.338	39.021	29.889	212.1
9	**2'04.121**		30.008	25.411	39.015	29.687	216.0
10	**2'04.640**		29.706	25.246	39.655	30.033	218.1
11	2'07.975	*	33.472	25.622	39.160	29.721*	216.4
12	**2'04.994**		29.778	25.582	39.453	30.181	217.3

4th 18 Angel PIQUERAS — Red Bull MotoGP Roo SPA

Lap	Lap Time		T1	T2	T3	T4	Speed
1	2'41.749		42.792	27.926	47.684	31.079	83.3
2	**2'06.837**		30.894	25.964	39.974	30.005	214.2
3	**2'11.346**		30.221	25.872	44.954	30.299	218.1
4	**2'05.151**		30.209	25.683	39.375	29.884	218.6
5	2'03.719	*	29.976	25.306	39.009*	29.428	219.5
6	2'04.813	*	30.086	25.572	39.344	29.811*	222.2
7	**2'11.627**		30.057	25.438	45.023	31.109	215.5
8	**2'03.585**		29.886	25.327	38.903	29.469	220.8
9	**2'08.064**		32.476	26.082	39.876	29.630	216.8
10	2'03.184	P	29.726	25.200	39.532	28.726	219.9
11	2'21.338		41.483	27.587	41.567	30.701	90.3
12	**2'05.777**		30.412	25.696	39.458	30.211	212.1
13	**2'05.059**		30.317	25.593	39.064	30.085	212.5
14	**2'04.646**		30.019	25.500	39.102	30.025	213.0

5th 48 Gabin PLANQUES — Red Bull MotoGP Roo FRA

Lap	Lap Time		T1	T2	T3	T4	Speed
1	2'46.060		35.325	26.757	45.724	30.345	141.9
2	**2'06.682**		30.565	26.037	40.204	29.876	219.0
3	**2'05.529**		30.298	25.710	39.548	29.973	216.4
4	**2'05.025**		29.958	25.708	39.199	30.160	221.7
5	**2'08.433**		30.894	25.940	41.532	30.067	217.3
6	**2'05.027**		30.226	25.609	39.201	29.991	213.0
7	**2'05.003**		30.164	25.729	39.348	29.762	219.0
8	**2'05.123**		30.235	25.465	39.348	30.075	218.1
9	**2'15.245**		36.170	26.280	42.836	29.959	210.9
10	**2'03.843**		30.013	25.256	38.871	29.703	216.8
11	**2'08.906**		32.090	26.860	40.126	29.830	216.4
12	**2'04.600**		29.971	25.361	39.257	30.011	215.1
13	1'07.584	P	35.116				212.1
14	2'18.500		38.691	27.787	40.712	31.310	108.5

6th 67 Casey O'GORMAN — Red Bull MotoGP Roo IRL

Lap	Lap Time		T1	T2	T3	T4	Speed
1	2'29.958		37.024	26.274	39.642	30.484	107.4
2	**2'06.187**		30.566	25.955	39.381	30.285	214.7
3	2'05.257	*	30.491	25.629	38.969*	30.168	208.8
4	**2'04.517**		30.356	25.410	38.744	30.007	209.3
5	**2'03.963**		30.131	25.183	38.668	29.981	209.7
6	**2'09.597**		29.952	26.191	42.939	30.515	211.3
7	**2'04.199**		30.208	25.313	38.775	29.903	208.8

Fastest Lap: Jacob ROULSTONE — Red Bull MotoGP Roo AUS — **2'02.743** — 29.485 — 24.993 — 38.466 — 29.799

DORNA DATA PROCESSING -TIMING SERVICE DORNA DATA PROCESSING TIMING SERVICE DORNA DATA PROCESSING TIMING SERVICE DORNA DATA PROCESSING TIMING SERVICE DORNA DATA PROCESSING TIMING SERVICE DORNA DATA PROCESSING TIMING SERVICE DORNA DATA PROCESSING TIMING SERVICE DORNA DATA PROCCEESSS

Mugello, Friday, May 27, 2022

Free Practice Nr. 2

RookiesCup

Lap	Lap Time		T1	T2	T3	T4	Speed
8	**2'04.244**		30.206	25.213	38.757	30.068	209.7
9	**2'04.085**		30.071	25.408	38.657	29.949	208.8
10	**2'13.511**		31.891	26.955	43.609	31.056	204.1
11	1'01.151	P	30.248				209.3
12	2'12.389		34.906	26.818	40.203	30.462	147.9
13	**2'04.077**		30.110	25.295	38.745	29.927	210.1
14	**2'04.426**		30.044	25.424	38.906	30.052	210.5
15	**2'03.951**		30.006	25.219	38.632	30.094	210.5

7th 58 Luca LUNETTA

Red Bull MotoGP Roo ITA

Lap	Lap Time		T1	T2	T3	T4	Speed
1	2'48.191		35.122	26.217	45.133	30.683	142.4
2	2'05.426	*	30.416	25.619	39.463	29.928*	215.1
3	**2'04.526**		30.053	25.340	39.219	29.914	217.3
4	**2'04.251**		30.091	25.502	39.040	29.618	217.3
5	**2'04.281**		30.269	25.401	38.986	29.625	223.1
6	59.882	P	30.204				220.4
7	1'06.138	P	34.290				150.6
8	2'22.881		42.845	26.427	43.063	30.546	111.6
9	2'04.732	*	30.036	25.578*	39.240	29.878	216.8
10	**2'09.419**		30.063	25.785	43.635	29.936	213.0
11	**2'04.514**		30.013	25.603	39.095	29.803	219.9
12	**2'11.716**		29.757	25.692	44.933	31.334	222.2
13	**2'04.275**		29.762	25.340	39.274	29.899	219.5
14	**2'04.478**		30.213	25.373	38.944	29.948	214.2

8th 21 Demis MIHAILA

Red Bull MotoGP Roo ITA

Lap	Lap Time		T1	T2	T3	T4	Speed
1	2'45.749		36.429	26.568	41.420	30.891	140.8
2	**2'07.307**		30.586	25.959	40.422	30.340	219.0
3	**2'05.523**		30.271	25.788	39.386	30.078	218.1
4	2'05.279	*	30.204	25.720	39.235*	30.120	220.4
5	**2'05.295**		30.207	25.675	39.516	29.897	226.4
6	**2'06.207**		30.279	25.649	40.212	30.067	221.3
7	**2'07.198**		30.671	26.663	39.645	30.219	216.4
8	**2'06.562**		30.095	25.937	40.137	30.393	221.3
9	2'05.964	*	30.115	25.889	39.778*	30.182	223.1
10	2'05.842	*	30.325	25.643	39.484	30.390*	216.0
11	2'05.969	*	30.541	25.590	39.377*	30.461	208.4
12	**2'14.267**		32.589	25.949	44.358	31.371	210.1
13	**2'05.181**		30.104	25.620	39.240	30.217	213.0
14	**2'04.258**		29.913	25.505	39.005	29.835	218.6

9th 95 Collin VEIJER

Red Bull MotoGP Roo NED

Lap	Lap Time		T1	T2	T3	T4	Speed
1	2'44.905		34.687	26.259	40.951	30.434	148.3
2	**2'05.339**		30.252	25.721	39.366	30.000	219.9
3	**2'05.868**		30.315	25.743	39.506	30.304	219.0
4	**2'07.647**		30.470	25.634	40.663	30.880	214.7
5	**2'05.013**		30.142	25.712	39.418	29.741	226.4
6	**2'05.659**		30.294	25.574	39.747	30.044	221.3
7	**2'05.139**		30.226	25.828	38.954	30.131	215.1
8	2'05.038	P	30.268	25.483	41.692	27.595	213.8
9	2'10.812		34.300	26.181	39.767	30.564	144.3
10	**2'05.661**		30.479	25.579	39.220	30.383	207.6
11	**2'05.042**		30.226	25.578	38.960	30.278	210.5
12	**2'04.802**		30.178	25.456	38.873	30.295	211.3
13	**2'04.469**		30.112	25.343	38.797	30.217	211.3
14	**2'04.399**		30.179	25.387	38.776	30.057	210.9

10th 28 Máximo QUILES

Red Bull MotoGP Roo SPA

Lap	Lap Time		T1	T2	T3	T4	Speed
1	2'42.072		38.782	27.502	47.584	30.712	111.4
2	**2'06.566**		30.659	26.110	39.891	29.906	216.8
3	**2'10.180**		30.377	26.056	43.918	29.829	219.0
4	**2'06.849**		31.187	26.221	39.605	29.836	220.4
5	**2'04.439**		29.901	25.590	39.536	29.412	220.4
6	2'10.099	*	31.342	27.564*	40.845	30.348	221.3
7	**2'04.932**		29.997	25.692	39.544	29.699	216.8
8	2'16.950	P	30.051	25.446	52.516	28.937	217.7
9	2'10.524	*	33.842	26.505	39.977*	30.200	152.9
10	2'06.016	*	30.352	25.743	39.828*	30.093	214.2
11	**2'05.214**		30.226	25.611	39.489	29.888	214.7
12	2'05.307	*	30.179	25.613	39.585*	29.930	215.5
13	**2'08.168**		30.401	26.586	40.423	30.758	215.5

11th 69 Marcos RUDA

Red Bull MotoGP Roo SPA

Lap	Lap Time		T1	T2	T3	T4	Speed
1	2'44.877		34.648	27.070	45.992	30.749	148.7
2	**2'06.039**		30.389	25.967	39.584	30.099	218.6
3	**2'05.425**		29.970	25.691	39.766	29.998	219.0
4	**2'05.508**		30.082	25.641	39.827	29.958	218.1
5	**2'05.168**		30.683	25.633	39.282	29.570	215.1
6	**2'12.972**		35.958	27.048	39.681	30.285	218.6
7	2'05.157	*	30.096	25.594	39.485*	29.982	216.8
8	**2'04.831**		30.106	25.520	39.335	29.870	216.0
9	**2'12.336**		30.320	30.084	42.041	29.891	221.3
10	**2'04.496**		29.986	25.335	39.274	29.901	218.6
11	**2'04.735**		29.937	25.535	39.354	29.909	219.0
12	**2'06.387**		29.745	25.940	40.892	29.810	219.9
13	**2'07.794**		31.723	26.555	39.529	29.987	220.8
14	**2'04.919**		30.115	25.999	39.076	29.729	219.9

12th 8 Eddie O'SHEA

Red Bull MotoGP Roo GBR

Lap	Lap Time		T1	T2	T3	T4	Speed
1	2'42.522		37.217	27.571	48.323	30.989	128.1
2	2'06.948	*	30.642	26.341	40.011	29.954*	219.5
3	**2'06.746**		30.250	25.628	40.264	30.604	223.1
4	**2'05.907**		30.567	25.576	40.009	29.755	214.2
5	**2'05.132**		30.570	25.670	39.272	29.620	221.7
6	**2'10.364**		30.101	26.314	43.858	30.091	229.2
7	**2'04.932**		30.260	25.570	39.280	29.822	218.6
8	**2'06.855**		30.227	25.950	40.208	30.470	223.1
9	**2'05.643**		30.170	25.737	39.749	29.987	220.8
10	**2'07.328**		30.238	25.565	40.833	30.692	216.8
11	1'00.913	P	30.742				211.7
12	2'11.068		34.845	25.875	40.124	30.224	147.3
13	**2'06.056**		30.748	26.048	39.341	29.919	218.6
14	**2'04.508**		30.104	25.529	39.190	29.685	220.4

Fastest Lap: Jacob ROULSTONE Red Bull MotoGP Roo AUS **2'02.743** 29.485 24.993 38.466 29.799

DORNA DATA PROCESSING -TIMING SERVICE DORNA DATA PROCESSING TIMING SERVICE DORNA DATA PROCESSING TIMING SERVICE DORNA DATA PROCESSING TIMING SERVICE DORNA DATA PROCESSING TIMING SERVICE DORNA DATA PROCESSING TIMING SERVICE DORNA DATA PROCESSING TIMING SERVICE DORNA DATA PROCCEESSS

Free Practice Nr. 2

RookiesCup

13th 42 Soma GÖRBE — Red Bull MotoGP Roo HUN

Lap	Lap Time		T1	T2	T3	T4	Speed
1	2'39.528		41.435	28.179	44.863	31.124	81.8
2	2'07.332	*	30.671	25.965*	40.220*	30.476	216.0
3	2'06.151	*	30.423	25.705	39.734	30.289*	210.5
4	**2'05.759**		30.270	25.795	39.314	30.380	213.4
5	58.996	P	30.210				213.0
6	2'12.609		35.096	26.457	40.802	30.254	143.6
7	**2'05.139**		29.983	25.757	39.156	30.243	217.3
8	**2'06.292**		30.038	25.784	39.984	30.486	216.0
9	**2'05.477**		30.393	25.602	39.067	30.415	213.4
10	**2'11.753**		30.155	27.262	44.297	30.039	209.7
11	**2'05.917**		30.218	25.961	39.761	29.977	220.8
12	**2'04.790**		30.048	25.608	38.885	30.249	216.4
13	2'04.580	*	30.073	25.499*	38.879	30.129	210.9
14	**2'04.548**		30.012	25.328	38.986	30.222	210.1

14th 57 Danial SHAHRIL — Red Bull MotoGP Roo MAL

Lap	Lap Time		T1	T2	T3	T4	Speed
1	2'52.347		35.071	26.582	40.602	30.762	149.3
2	**2'06.337**		30.729	25.866	39.580	30.162	213.4
3	**2'05.480**		30.365	25.494	39.518	30.103	215.1
4	**2'06.214**		30.419	26.195	39.475	30.125	213.8
5	**2'06.383**		30.612	25.647	39.667	30.457	212.5
6	**2'04.971**		30.271	25.458	39.249	29.993	216.4
7	**2'05.424**		30.412	25.755	39.261	29.996	214.7
8	**2'04.557**		30.121	25.528	39.168	29.740	215.1
9	**2'05.541**		30.197	25.852	39.701	29.791	217.3
10	**2'05.123**		29.972	25.481	39.466	30.204	219.5
11	**2'11.587**		30.905	25.924	44.336	30.422	210.9
12	**2'04.577**		30.148	25.602	39.183	29.644	214.7
13	**2'05.194**		30.143	25.538	39.482	30.031	224.5
14	**2'09.155**		33.772	25.714	39.687	29.982	208.8

15th 78 Jakob ROSENTHAL — Red Bull MotoGP Roo AUT

Lap	Lap Time		T1	T2	T3	T4	Speed
1	2'39.691		41.054	27.612	44.211	31.828	90.6
2	2'07.887	*	30.991	26.176*	40.597	30.123	219.5
3	**2'07.396**		30.629	26.343	40.340	30.084	212.5
4	**2'06.870**		30.819	26.233	39.781	30.037	211.7
5	**2'05.225**		30.347	25.511	39.633	29.734	215.1
6	2'10.933	*	30.522	26.230	43.972	30.209*	219.9
7	**2'04.657**		30.155	25.432	39.496	29.574	219.9
8	**2'06.772**		30.388	25.757	40.034	30.593	220.4
9	**2'06.273**		30.403	25.719	39.883	30.268	220.8
10	**2'06.670**		30.445	25.776	39.988	30.461	214.7
11	**2'05.322**		30.282	25.534	39.515	29.991	214.2
12	**2'09.307**		30.554	26.787	41.408	30.558	216.8
13	2'06.702	*	30.240	25.828	40.201	30.433*	219.9
14	**2'06.664**		30.605	26.260	39.759	30.040	210.5

16th 93 Fadillah ADITAMA — Red Bull MotoGP Roo INA

Lap	Lap Time		T1	T2	T3	T4	Speed
1	2'50.832		34.548	26.509	40.880	30.770	151.4
2	**2'07.200**		30.868	25.982	40.086	30.264	218.1
3	**2'06.272**		30.605	25.766	39.891	30.010	215.1
4	**2'06.101**		30.337	25.963	39.846	29.955	215.5
5	**2'05.881**		30.332	25.787	39.986	29.776	216.8
6	**2'05.539**		30.218	25.722	39.667	29.932	216.0
7	**2'05.612**		30.109	25.941	39.579	29.983	219.0
8	2'09.285	P	30.084	27.412	41.944	29.845	219.5
9	2'18.958		35.535	27.673	44.894	30.856	126.1
10	**2'05.733**		30.475	26.137	39.395	29.726	220.8
11	2'06.284	*	30.295	25.888*	39.781	30.320	223.6
12	**2'09.679**		34.350	26.118	39.378	29.833	212.1
13	**2'04.736**		29.976	25.609	39.169	29.982	220.8

17th 81 Lorenz LUCIANO — Red Bull MotoGP Roo BEL

Lap	Lap Time		T1	T2	T3	T4	Speed
1	2'29.447		36.903	27.521	41.275	31.086	133.9
2	**2'08.847**		31.032	26.701	40.558	30.556	209.7
3	**2'13.778**		30.647	27.753	44.292	31.086	212.5
4	**2'07.151**		30.840	26.469	39.590	30.252	209.3
5	**2'06.454**		30.270	26.053	39.914	30.217	216.0
6	**2'06.680**		30.318	26.444	39.604	30.314	213.0
7	**2'05.910**		30.347	26.037	39.329	30.197	211.7
8	**2'09.983**		30.658	26.155	42.980	30.190	209.7
9	**2'08.497**		32.692	26.231	39.611	29.963	213.0
10	**2'05.817**		30.136	25.593	39.992	30.096	217.3
11	**2'05.092**		30.208	25.656	39.465	29.763	217.3
12	**2'14.010**		30.382	27.248	44.827	31.553	216.4
13	**2'04.872**		30.199	25.717	39.127	29.829	216.8
14	**2'05.053**		30.248	25.688	39.311	29.806	220.4

18th 27 Rico SALMELA — Red Bull MotoGP Roo FIN

Lap	Lap Time		T1	T2	T3	T4	Speed
1	2'45.674		35.188	27.536	46.661	30.588	149.5
2	**2'06.860**		30.845	26.060	39.831	30.124	215.5
3	**2'05.601**		30.395	25.732	39.390	30.084	214.2
4	**2'05.495**		30.410	25.741	39.238	30.106	213.8
5	**2'05.096**		30.150	25.730	39.386	29.830	225.0
6	**2'06.012**		30.543	25.582	40.173	29.714	216.4
7	1'02.355	P	31.043				215.5
8	2'18.662		40.140	26.960	40.735	30.827	111.4
9	**2'06.771**		30.611	26.027	39.766	30.367	212.5
10	**2'06.357**		30.457	25.907	39.737	30.256	210.9
11	**2'05.737**		30.400	25.741	39.483	30.113	211.3
12	**2'06.795**		30.372	26.488	39.828	30.107	211.3
13	**2'05.304**		30.114	25.673	39.383	30.134	213.0

19th 14 Cormac BUCHANA — Red Bull MotoGP Roo NZE

Lap	Lap Time		T1	T2	T3	T4	Speed
1	2'32.577		38.353	26.627	40.868	30.748	99.8
2	**2'07.000**		31.056	25.984	39.760	30.200	210.1
3	**2'07.679**		30.423	26.238	40.146	30.872	216.0
4	2'08.354	*	30.617	26.190*	40.956	30.591	211.3
5	**2'06.070**		30.516	25.749	39.413	30.392	210.9
6	**2'06.180**		30.519	25.586	39.752	30.323	210.5
7	1'01.067	P	30.471				208.4
8	2'18.068		40.755	26.033	40.310	30.970	104.3
9	**2'05.646**		30.489	25.552	39.256	30.349	208.8
10	**2'05.553**		30.377	25.379	39.516	30.281	209.7

Fastest Lap: Jacob ROULSTONE — Red Bull MotoGP Roo AUS — **2'02.743** — 29.485 — 24.993 — 38.466 — 29.799

DORNA DATA PROCESSING -TIMING SERVICE DORNA DATA PROCESSING TIMING SERVICE DORNA DATA PROCESSING TIMING SERVICE DORNA DATA PROCESSING TIMING SERVICE DORNA DATA PROCESSING TIMING SERVICE DORNA DATA PROCESSING TIMING SERVICE DORNA DATA PROCESSING TIMING SERVICE DORNA DATA PROCCEESSS

Free Practice Nr. 2

RookiesCup

Lap	Lap Time		T1	T2	T3	T4	Speed
11	**2'05.177**		30.286	25.445	39.228	30.218	210.1
12	58.914	P	30.155				211.3
13	2'12.254		35.836	26.020	39.823	30.575	122.0
14	**2'05.360**		30.328	25.558	39.168	30.306	209.7

20th 11 Ruché MOODLEY — Red Bull MotoGP Roo RSA

Lap	Lap Time		T1	T2	T3	T4	Speed
1	2'41.988		42.099	27.904	48.022	30.837	81.8
2	**2'07.905**		31.036	26.287	40.374	30.208	211.3
3	**2'06.443**		30.456	26.124	39.721	30.142	219.9
4	**2'07.135**		30.774	25.930	39.970	30.461	213.8
5	**2'06.874**		30.919	26.134	39.859	29.962	214.7
6	**2'05.310**		30.240	25.781	39.507	29.782	222.2
7	**2'06.520**		30.342	26.128	39.900	30.150	224.0
8	**2'06.278**		30.358	25.917	39.871	30.132	220.8
9	**2'06.408**		30.659	25.809	39.747	30.193	212.1
10	**2'06.054**		30.686	25.762	39.593	30.013	210.5
11	**2'05.870**		30.761	25.638	39.445	30.026	208.4
12	**2'14.880**		33.790	26.309	43.488	31.293	211.3
13	**2'06.703**		30.548	26.491	39.589	30.075	212.1
14	**2'05.509**		30.273	25.684	39.450	30.102	216.8

21st 2 Amaury MIZERA — Red Bull MotoGP Roo FRA

Lap	Lap Time		T1	T2	T3	T4	Speed
1	2'30.337		37.362	27.477	41.521	31.161	128.7
2	**2'08.742**		30.811	26.633	40.518	30.780	216.4
3	**2'08.121**		30.526	26.429	40.229	30.937	216.4
4	**2'09.132**		30.561	26.143	41.663	30.765	210.9
5	2'06.481	*	30.445	26.003	39.569*	30.464	213.4
6	1'02.135	P	31.021				210.9
7	2'14.608		35.572	26.871	41.112	31.053	145.7
8	**2'06.696**		30.431	25.919	39.723	30.623	211.3
9	**2'06.457**		30.483	25.837	39.714	30.423	208.4
10	**2'05.865**		30.421	25.678	39.554	30.212	208.8
11	**2'09.065**		31.305	26.520	40.578	30.662	211.7
12	1'00.710	P	30.266				212.1
13	2'13.474	*	35.515	26.648	40.441	30.870*	123.5
14	**2'06.856**		30.499	25.806	39.892	30.659	210.9
	PIT		31.394	27.508	42.366	31.286	211.3

22nd 55 Alex VENTURINI — Red Bull MotoGP Roo ITA

Lap	Lap Time		T1	T2	T3	T4	Speed
1	2'39.372		40.221	27.766	44.461	31.639	91.2
2	2'08.381	*	31.439	26.210	40.529	30.203*	210.1
3	**2'07.201**		30.545	26.112	40.169	30.375	216.0
4	**2'06.824**		30.880	26.013	39.752	30.179	212.1
5	**2'06.610**		30.960	25.916	39.680	30.054	214.2
6	**2'06.305**		30.323	26.067	40.070	29.845	216.8
7	**2'06.678**		30.422	25.958	40.075	30.223	219.5
8	2'07.019	*	31.091	25.856	39.811*	30.261	205.3
9	**2'09.003**		33.196	25.978	40.050	29.779	214.7
10	2'05.383	*	30.087	25.588	39.756*	29.952	219.0
11	2'06.684	*	30.746	26.251	39.760*	29.927	217.3
12	**2'06.734**		30.515	26.097	40.003	30.119	217.7
13	**2'13.679**		37.213	26.483	39.756	30.227	215.1
14	**2'05.905**		30.249	25.763	40.008	29.885	214.7

23rd 10 Guillermo MORENO — Red Bull MotoGP Roo MEX

Lap	Lap Time		T1	T2	T3	T4	Speed
1	2'29.982		36.750	27.552	41.525	31.194	132.0
2	**2'08.926**		30.863	26.580	40.660	30.823	216.4
3	**2'08.957**		31.049	26.611	40.535	30.762	211.3
4	**2'07.743**		30.886	26.087	40.369	30.401	210.5
5	**2'07.423**		30.762	26.066	40.222	30.373	210.1
6	**2'07.809**		30.424	26.068	40.265	31.052	216.8
7	**2'10.725**		33.471	26.412	40.564	30.278	206.8
8	**2'06.688**		30.400	25.885	39.987	30.416	217.3
9	2'07.364	*	30.870	26.399*	39.829	30.266	212.1
10	**2'06.673**		30.401	25.715	40.078	30.479	213.8
11	**2'05.962**		30.707	25.709	39.466	30.080	209.7
12	**2'09.123**		30.917	26.468	41.069	30.669	215.1
13	2'09.130	*	33.059	26.427	39.616	30.028*	218.1
14	**2'06.587**		30.187	26.165	39.936	30.299	221.3

24th 12 Jacob ROULSTONE — Red Bull MotoGP Roo AUS

Lap	Lap Time		T1	T2	T3	T4	Speed
1	2'27.478		37.001	26.870	41.033	30.891	144.0
2	**2'09.824**		32.076	26.695	40.660	30.393	209.7
3	1'08.888	P	35.608				210.9
4	2'17.966		41.545	26.321	40.138	29.962	95.9
5	**2'08.257**		30.919	26.425	40.811	30.102	215.1
6	2'06.732	*	30.331	25.974	39.985	30.442*	222.2
7	**2'06.748**		30.960	25.725	39.507	30.556	206.5
8	**2'10.242**		32.386	26.526	40.782	30.548	213.8
9	**2'06.198**		30.501	26.007	39.431	30.259	216.8
10	**2'06.241**		30.391	26.384	39.478	29.988	221.7
11	**2'07.533**		30.274	26.026	41.281	29.952	217.7
12	2'05.426	*	30.111	25.517	39.418	30.380*	223.6
13	**2'06.484**		30.394	26.010	39.794	30.286	213.0

Fastest Lap:	Jacob ROULSTONE	Red Bull MotoGP Roo	AUS	**2'02.743**	29.485	24.993	38.466	29.799

DORNA DATA PROCESSING -TIMING SERVICE DORNA DATA PROCESSING TIMING SERVICE DORNA DATA PROCESSING TIMING SERVICE DORNA DATA PROCESSING TIMING SERVICE DORNA DATA PROCESSING TIMING SERVICE DORNA DATA PROCESSING TIMING SERVICE DORNA DATA PROCESSING TIMING SERVICE DORNA DATA PROCCEESSS

mo Internazionale del

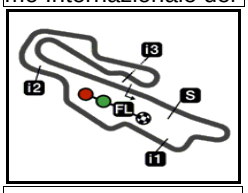

5245 m.

Results and timing service provided by TISSOT

RookiesCup

GRAN PREMIO D'ITALIA OAKLEY
Free Practice Nr. 2
Combined Free Practice Times

		Rider	Nation	Team	MOTORCYCLE	FP1		FP2		Gap	
1	77	F.FARIOLI	ITA	Red Bull MotoGP Rookies Cup	KTM	**2'02.653**	14	2'02.743	12		
2	99	J.RUEDA	SPA	Red Bull MotoGP Rookies Cup	KTM	**2'03.427**	14	2'03.428	10	0.774	0.774
3	5	T.BUASRI	THA	Red Bull MotoGP Rookies Cup	KTM	2'04.270	5	**2'03.536**	5	0.883	0.109
4	18	A.PIQUERAS	SPA	Red Bull MotoGP Rookies Cup	KTM	2'04.249	12	**2'03.585**	8	0.932	0.049
5	67	C.O'GORMAN	IRL	Red Bull MotoGP Rookies Cup	KTM	**2'03.593**	14	2'03.951	15	0.940	0.008
6	21	D.MIHAILA	ITA	Red Bull MotoGP Rookies Cup	KTM	**2'03.842**	14	2'04.258	14	1.189	0.249
7	48	G.PLANQUES	FRA	Red Bull MotoGP Rookies Cup	KTM	2'05.401	11	**2'03.843**	10	1.190	0.001
8	58	L.LUNETTA	ITA	Red Bull MotoGP Rookies Cup	KTM	**2'03.909**	8	2'04.251	4	1.256	0.066
9	95	C.VEIJER	NED	Red Bull MotoGP Rookies Cup	KTM	**2'03.959**	8	2'04.399	14	1.306	0.050
10	69	M.RUDA	SPA	Red Bull MotoGP Rookies Cup	KTM	**2'03.981**	13	2'04.496	10	1.328	0.022
11	28	M.QUILES	SPA	Red Bull MotoGP Rookies Cup	KTM	2'05.568	8	**2'04.439**	5	1.786	0.458
12	8	E.O'SHEA	GBR	Red Bull MotoGP Rookies Cup	KTM	2'04.538	13	**2'04.508**	14	1.855	0.069
13	42	S.GÖRBE	HUN	Red Bull MotoGP Rookies Cup	KTM	2'05.186	8	**2'04.548**	14	1.895	0.040
14	57	D.SHAHRIL	MAL	Red Bull MotoGP Rookies Cup	KTM	2'05.223	12	**2'04.557**	8	1.904	0.009
15	14	C.BUCHANAN	NZE	Red Bull MotoGP Rookies Cup	KTM	**2'04.624**	12	2'05.177	11	1.971	0.067
16	78	J.ROSENTHALER	AUT	Red Bull MotoGP Rookies Cup	KTM	2'04.765	14	**2'04.657**	7	2.004	0.033
17	93	F.ADITAMA	INA	Red Bull MotoGP Rookies Cup	KTM	2'07.126	6	**2'04.736**	13	2.083	0.079
18	81	L.LUCIANO	BEL	Red Bull MotoGP Rookies Cup	KTM	**2'04.759**	12	2'04.872	13	2.106	0.023
19	27	R.SALMELA	FIN	Red Bull MotoGP Rookies Cup	KTM	**2'05.002**	14	2'05.096	5	2.349	0.243
20	11	R.MOODLEY	RSA	Red Bull MotoGP Rookies Cup	KTM	2'05.526	14	**2'05.310**	6	2.657	0.308
21	2	A.MIZERA	FRA	Red Bull MotoGP Rookies Cup	KTM	2'06.169	11	**2'05.865**	10	3.212	0.555
22	55	A.VENTURINI	ITA	Red Bull MotoGP Rookies Cup	KTM	2'06.365	12	**2'05.905**	14	3.252	0.040
23	10	G.MORENO	MEX	Red Bull MotoGP Rookies Cup	KTM	2'07.362	13	**2'05.962**	11	3.309	0.057
24	12	J.ROULSTONE	AUS	Red Bull MotoGP Rookies Cup	KTM	2'07.049	13	**2'06.198**	9	3.545	0.236

Pole Position Record:	2021	**Marcos URIARTE**	**2'00.858**	156.2 Km/h
Best Race Lap:	2018	**Adrian HUERTAS**	**2'00.957**	156.1 Km/h
All Time Lap Record:	2021	**Marcos URIARTE**	**2'00.858**	156.2 Km/h

The results are provisional until the end of the limit for protest and appeals.

Time limit for protest expires 60' after publication of the results - ..... Time: .....

DORNA DATA PROCESSING .TIMING SERVICE DORNA DATA PROCESSING TIMING SERVICE DORNA DATA PROCESSING TIMING SERVICE DORNA DATA PROCESSING TIMING SERVICE DORNA DATA PROCESSING TIMING SERVICE DORNA DATA PROCESSING TIMING SERVICE DORNA DATA PROCESSING TIMING SERVICE DORNA DATA PROCCEESSS

Mugello, Friday, May 27, 2022